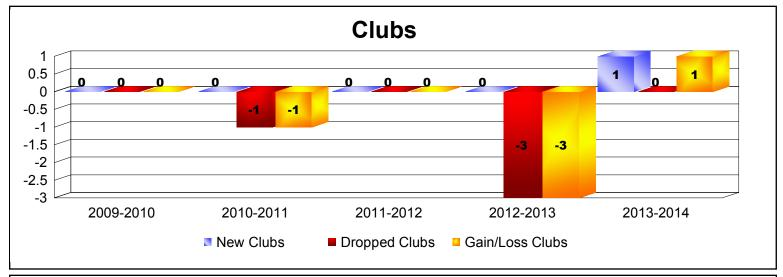
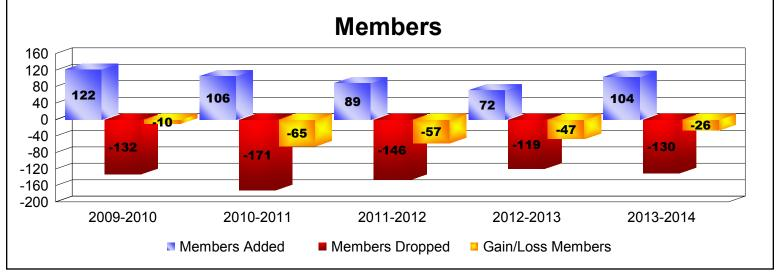
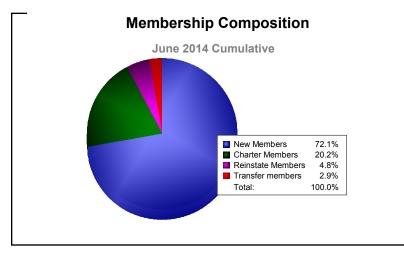
District 31 G

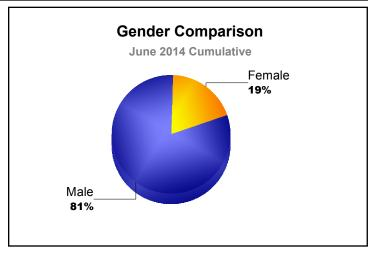
As of June 2014 Cumulative

Year	New Clubs	Dropped Clubs	Gain/ Loss Clubs	New Members	Charter Members	Reinstate Members	Transfer Members	Total Member Added	Total Members Dropped	Gain/ Loss Members
2009-2010	0	0	0	102	8	5	7	122	-132	-10
2010-2011	0	-1	-1	92	0	2	12	106	-171	-65
2011-2012	0	0	0	74	0	4	11	89	-146	-57
2012-2013	0	-3	-3	61	0	6	5	72	-119	-47
2013-2014	1	0	1	75	21	5	3	104	-130	-26
Average	0	-1	-1	81	6	4	8	99	-140	-41









MBR0065 Page 1 of 1 9/2/2014 12:32:19PM